White butterfly (*Pieris rapae*) and the white rust *Albugo candida* on Cook's scurvy grass (*Lepidium oleraceum*)

Marc Hasenbank^{1*}, Andrea Brandon^{2,3} and Stephen Hartley¹

¹School of Biological Sciences, Victoria University of Wellington, PO Box 600, Wellington 6140, New Zealand
²Waikato Conservancy, Department of Conservation, Private Bag 3072, Hamilton 3204, New Zealand
³Present address: Land Use and Carbon Analysis System, Ministry for the Environment, Private Bag 10362, Wellington 6143, New Zealand

*Author for correspondence (Email: marc.hasenbank@gmail.com)

Published on-line: 19 December 2010

Abstract: Once widespread, Cook's scurvy grass (or nau, *Lepidium oleraceum*) is now confined to a few offshore populations. Classed as nationally endangered by the New Zealand Department of Conservation, populations of Cook's scurvy grass are threatened by a number of factors, including introduced herbivorous insect species such as the white butterfly (*Pieris rapae*) and white rust infection caused by the oomycete *Albugo candida*. In this paper, we investigate the occurrence of white butterfly on Cook's scurvy grass and possible interactions with the white rust infection on the northernmost of the Matariki Islands in the Firth of Thames, New Zealand. We found that larger host plants were more likely to be infested with white butterfly. The occurrence of white butterfly larvae collected and reared in the laboratory were parasitised by the braconid wasp species *Cotesia rubecula*. We also reared a hyperparasitoid belonging to the super-family Chalcidoidea from one of the parasitoid cocoons. Further studies on the trophic interactions between Cook's scurvy grass, *Albugo candida* and white butterfly and its parasitoids could improve the understanding of the threats posed by plant pathogens and insect herbivores to populations of Cook's scurvy grass, which in turn may lead to new management strategies for conservation.

Keywords: Matariki islands; oviposition; parasitoids; trophic interactions

Introduction

Although found in considerable abundance when the first Europeans arrived in New Zealand (Cooper & Cambie 1991), Cook's scurvy grass, Lepidium oleraceum Sparrm. ex G.Forst. (Capparales: Brassicaceae), also known as coastal cress or nau, is now restricted to a few coastal and offshore populations. It is classed as 'nationally endangered' by the Department of Conservation, New Zealand (Hitchmough et al. 2007), with several factors implicated in its decline. These factors include a decrease in quantity and quality of suitable habitat, browsing from domestic stock or possums, extinction of local populations through natural disasters or over-collecting by humans, competition with invasive plant species, and herbivory by Brassicaceae crop pests (Esler 1975; Norton et al. 1997). In addition, Cook's scurvy grass is susceptible to white rust, a disease among Brassicaceae, caused by common pathogens like the oomycete Albugo candida (Armstrong 2007).

One herbivore that uses Cook's scurvy grass as a host plant for its offspring is the 'small white' or white butterfly, *Pieris rapae* L. (Lepidoptera: Pieridae). The white butterfly was accidentally introduced to New Zealand in 1929/30, and rapidly extended its distribution all over New Zealand in the following 5–8 years (Muggeridge 1942). Female white butterflies lay their eggs mainly on plants of the family Brassicaceae, which offers a wide range of abundant host plants. Besides chemical measures, exotic parasitoid wasp species have been introduced to mitigate the impact of the white butterfly on Brassicaceae crops in New Zealand (Cameron & Walker 2002). An abundance of different hosts, coupled with behaviour known as the 'egg spreading syndrome' (Root & Kareiva 1984), may have helped to establish white butterfly populations in New Zealand. Female white butterflies usually lay only one egg at a time and their directional flight pattern when searching for oviposition sites tends to result in proportionately higher egg numbers on isolated host plants compared with host plants growing in denser stands (Cromartie 1975). Root and Kareiva (1986) argue that by distributing eggs over several well-separated host plants the chance of at least some offspring surviving predation and patch extinction events is increased. The pattern of egg distribution observed for the white butterfly contrasts with some other insect species that tend to concentrate their eggs on plants growing in dense groups (Tahvanainen & Root 1972; Root 1973).

Insect herbivores are typically guided by visual and volatile cues when searching for suitable host plants (Bernays & Chapman 1994). Leaf colour and size of a host plant have been shown to be important factors in the detection process for white butterfly females (reviewed in Hern et al. 1996). In particular, the colour green, a common cue among herbivorous insects (Hern et al. 1996), seems to attract ovipositing white butterfly females (Traynier 1979). In one study, greener, well-fertilised plants were more likely to be approached by ovipositing white butterfly females than were unfertilised plants of a darker shade (Myers 1985). White butterflies also responded to total leaf area by preferentially laying eggs on plants with larger leaves (Jones 1977a; Ives 1978). It is likely that white butterflies use leaf colour and size as signals to gauge the quality of a host plant for their offspring.

Our aim was to identify factors that affect the occurrence of white butterfly eggs and larvae on Cook's scurvy grass. In particular, we examined how infection of Cook's scurvy grass

New Zealand Journal of Ecology (2011) 35(1): 69-75 © New Zealand Ecological Society.

plants by *Albugo candida* may affect the presence or absence of white butterflies on plants in the study area. Infection by white rust, as the name suggests, often becomes visible because of white pustules emerging from the leaf surface that are created by the sporangia of *Albugo candida*. The white pustules may lead to a change in leaf colour and could affect host plant selection by ovipositing white butterfly females. In addition, we tested whether the size of the host plant, as well as the number of other host plants in the immediate neighbourhood, influenced the presence or absence of white butterfly life stages on the specific focal plant.

Methods

One of the remaining populations of Cook's scurvy grass is found on the northern island of the Matariki Islands group in the Firth of Thames, New Zealand (36°51.6' S, 175°24.3'E; Fig. 1). The island is privately owned by Ngāti Maru and the iwi supports the monitoring and protection of this important plant population. The island's proximity to the mainland (c. 250 m) allows for colonisation by winged insects like the white butterfly. Our survey, on the eastern part of the island where Cook's scurvy grass occurs, took place in March 2006. We examined all available (51) plants for the presence of white butterfly eggs and larvae. All white butterfly larvae encountered, as well as a number of parasitoid cocoons, were collected and placed into rearing tubes. We followed the development of both larvae and parasitoid cocoons in the laboratory at 21°C and 70% humidity. White butterfly larvae were reared on a diet of daily fresh cabbage leaves (Brassica oleracea var. 'summercross'). Parasitoids that emerged from larvae or cocoons were identified as far as possible to species level. Parallel to our survey for the presence of white butterfly, the Department of Conservation monitored the plant population. From their monitoring, we incorporated data on the height and width of plants, and on the proportion of the plant's leaf area infected by the oomycete Albugo candida. The product of plant height and width was used as a measure of host plant size.

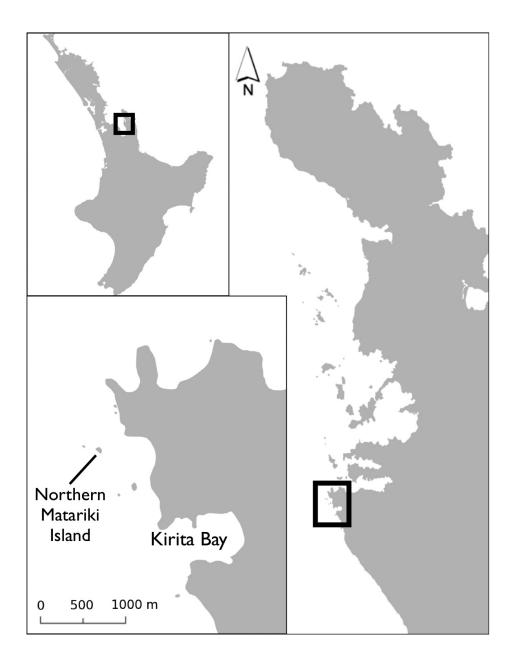


Figure 1. Location of Matariki Islands in Firth of Thames (see North Island inset) and outline of Matariki Island group; survey conducted on eastern part of Northern Matariki Island; land outline shown as high-tide water mark. We analysed occurrence of white butterfly based on the presence or absence of eggs and larvae combined. As with eggs, the presence of larvae can be used as an indication of an oviposition event since larvae rarely leave a host plant unless the foliage available on a host plant becomes scarce (Harcourt 1961; Jones 1977b).

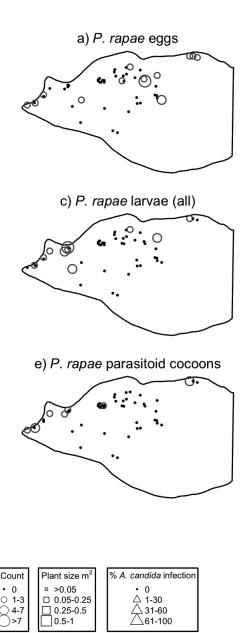
Generalised linear models were used to investigate which factors might influence the occurrence of white butterfly on Cook's scurvy grass. Host plant size, the proportion of leafarea infection by *Albugo candida*, number of host plants within 1-m radius from focal plant (fine-scale plant density), and number of host plants within a radius of 1–6 m from focal plant (coarse-scale plant density) were the independent variables. An interaction term between plant size and infection by *Albugo candida* was also included in the full model because of a positive association between host plant size and the presence/absence of *Albugo candida* infection (GLM (logit): $\beta = 1.361$, z = 2.006, df = 49, P = 0.045).

We simplified the full model based on the sample-sizecorrected Akaike Information Criterion (AIC_c; Akaike 1974; Burnham & Anderson 2002) using stepwise backward deletion of model terms. All statistical models were fitted in R v. 2.9.0 using logistic regression (GLM method with binomial error distribution; Ihaka & Gentleman 1996; R Development Core Team 2009).

Owing to low sample sizes we were not able to analyse occurrence patterns of parasitoid wasps among white butterfly larvae and Cook's scurvy grass plants.

Results

A total of 51 Cook's scurvy grass plants (plant size and location shown in Fig. 2b) were examined for white butterfly eggs, larvae and parasitoid cocoons. White butterfly was present on 19 plants, represented by 28 eggs, 36 larvae, and one pupa (Fig. 2a, c). Ten out of the 36 white butterfly larvae were parasitised by the braconid wasp *Cotesia rubecula*, an introduced biocontrol agent (Fig. 2d). We also counted 14 parasitoid cocoons present on plants, of which we collected



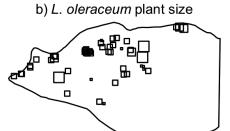
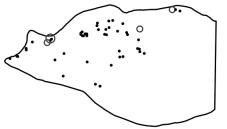
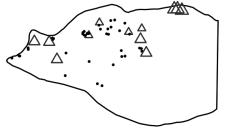


Figure 2. Distributions of (a) white butterfly (*Pieris rapae*) eggs, (b) Cook's scurvy grass (*Lepidium oleraceum*) plant sizes, (c) white butterfly larvae, (d) parasitised larvae, (e) parasitoid cocoons, as well as (f) the proportion of *Albugo candida* infection among the examined plants; symbol size relates to value range.

d) parasitised P. rapae larvae



f) % A. candida infection



N A 50 m five (Fig. 2e). All except one of the cocoons were found on plants where white butterfly was also recorded. Of the five cocoons collected, four hatched. Three of these cocoons were identified as *Cotesia rubecula*, with an unidentified hyperparasitoid (super-family Chalcidoidea) emerging from the fourth. Thirteen of the 51 Cook's scurvy grass plants that were examined showed signs of infection by the oomycete *Albugo candida*. Of the infected plants, the percentage of leaf-area visibly affected by white rust ranged from 5% to 90% with a median of 50% (Fig. 2f).

The statistical model with the lowest AIC_c included two main effects, plant size and proportion of infection by Albugo candida, and their interaction (4.676 ΔAIC_c to full model; 34.7% deviance explained by final model). The results from this final model showed two main patterns. First, white butterfly eggs and larvae were more likely to be present on larger Cook's scurvy grass plants (GLM (logit): $\beta = 8.194$; z = 2.171; df = 47; P = 0.030). Secondly, the negative interaction term between plant size and proportion of white rust infection (GLM (logit): $\beta = -54.390$; z = -1.930; df = 47; P = 0.054) indicates that the increasing level of Albugo candida infection typically found on large plants may reduce the positive effect of host plant size on occurrence of white butterfly and could make it less likely for the butterfly to be found on large plants when they show a high degree of infection by Albugo candida (Fig. 3). While the model gives a reasonable fit for the effect of plant size in situations with low Albugo candida infection (Fig. 3a), the predictions when there are high levels of the white rust infection are less robust due to the low number of plants with >10% infection and especially the absence of small plants (<0.1 m²) with high infection rate (Fig. 3b). After allowing for the interaction term, the degree of infection by Albugo candida was of marginal significance in the final model as a main effect (GLM (logit): $\beta = 25.896$; z = 1.821; df = 47; P = 0.069). The density of surrounding plants (at both fine and coarse scales) did not appear to influence the occurrence of the white butterfly, as their model terms were dropped during stepwise reduction of the full model.

Discussion

Our study identified the size of host plant as an important factor influencing the occurrence of white butterfly eggs and larvae on Cook's scurvy grass. Similarly, Ives (1978) showed that bigger plants were more readily accepted by female butterflies for oviposition than were smaller plants. The white rust *Albugo candida*, however, was also more prevalent on larger Cook's scurvy grass plants. These two factors interacted in their influence on the white butterfly such that large plants that were heavily infected by the fungus tended not to host as many eggs or larvae of the white butterfly. Larger plants are expected to be older, in which case the infection may have had more time to spread to different parts of the plant.

It seems likely that infection by Albugo candida, especially when a large proportion of the plant's leaf area is affected, may deter female white butterflies from ovipositing. A possible mechanism could be the change in foliage coloration caused by the reduction in chlorophyl content in plant tissue infected by Albugo candida (Tang et al. 1996). Indirect three-way interactions between host plant, pathogen and herbivore are not uncommon (Hatcher 1995), and previous studies have shown that plant quality is likely to be an important factor in the detection and acceptance of host plants by white butterfly females. Langan et al. (2001) and Chen et al. (2004) showed that plants with higher physiological activity and better nutrient levels were more likely to receive eggs by female butterflies of the genus Pieris. The 'appropriate/inappropriate landings theory' formulated by Finch and Collier (2000) identifies a three-link chain for selection of host plants: plant volatile stimuli - visual stimuli - non-volatile plant chemicals. Final acceptance of a potential host plant is based on success in all three evaluation steps. Those host plants that are in a better physiological and morphological state could therefore be more attractive in all three steps than plants that are suffering from, for example, nutrient deficiency or water shortage.

The acceptability of a potential host plant can also be affected by the occurrence of conspecific herbivores already

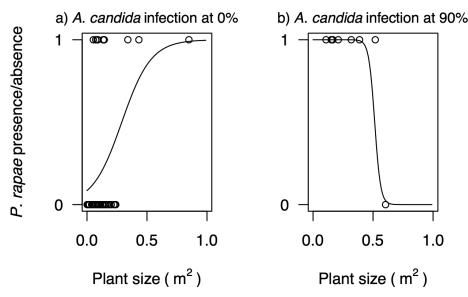


Figure 3. Sigmoidal lines are a graphical representation of the logistic regression model predicting probability of white butterfly (*Pieris rapae*) occurrence based on size of host plant assuming (a) 0% and (b) 90% infection of host plant by *Albugo candida*. Open circles show the presence/absence data of white butterfly on Cook's scurvy grass (*Lepidium oleraceum*) plants with either (a) $\leq 10\%$ infection by *Albugo candida*, (n = 42) or (b) >10% infection by *A. candida* (n = 9).

present in the form of previously laid eggs or larvae. Although we were not able to test for this effect, previous research by Sato et al. (1999) has shown that white butterfly females avoid potential host plants with higher loads of conspecifics, thus potentially reducing intraspecific competition for food resources and risk of parasitism. This avoidance behaviour could also reduce the risk of newly laid eggs being eaten by older conspecific larvae (Gilbert 1984).

We did not detect patterns relating the occurrence of white butterfly to the neighbourhood density of host plants. However, observations by other researchers examining the number of white butterfly eggs per plant in settings of different plant density showed that host plants that grew in more isolated stands received a comparatively higher number of eggs per plant than aggregated plants (Jones 1977a; Root & Kareiva 1984; Yamamura 1999). While these experiments mainly dealt with colonisation processes on empty host plant patches, the number of eggs and larvae in our survey could be influenced by ongoing population processes in an occupied host plant patch, which might form different patterns over time than those expected during the initial phases of a colonisation-type experiment. One of the factors that might influence white butterfly population dynamics is predators and parasitoid wasps (e.g. Van Driesche 2008). Our survey provides evidence of further trophic levels affecting the white butterfly population in the form of the parasitoid wasp Cotesia rubecula and its hyperparasitoid. Hyperparasitism of Cotesia rubecula has previously been recorded by Cameron and Walker (2002) in an agricultural context in New Zealand, so the presence of a hyperparasitoid on the Matariki Islands (c. 250 m offshore from mainland) is not surprising. Aerial colonisation is known for a number of invertebrate species in aquatic and terrestrial environments (Cáceres & Soluk 2002; Srygley & Dudley 2008). Modes of wind-borne dispersal can range from active utilisation of wind speed and direction as shown for migrating Pseudoophonus griseus (Coleoptera: Carabidae) beetles (Feng et al. 2007), to more passive dispersal as seen for the cabbage aphid Brevicoryne brassicae (Bukovinszky et al. 2005). Body size is likely to play an important role in how wind affects insect movement and dispersal. The small body size of the hyperparasitoid of Cotesia rubecula may suggest that accidental dispersal brought it to the island.

Another interesting aspect for the management of introduced pests like the white butterfly is the role of parasitoid wasps and insect predators in regulating populations of herbivorous insects on small islands. Higher trophic levels are often thought to be less persistent (and possibly more likely to cause population crashes of their hosts) in small isolated populations (Price et al. 1980; Kruess & Tscharntke 2000). We do not know to what extent the populations of white butterfly, *Cotesia rubella* or the hyperparasitoid are supplemented by colonisations from the mainland and whether their population dynamics are influenced primarily by local or regional effects. For many species of conservation concern, island habitats represent a refuge from enemies, yet this relative isolation may mean that the web of trophic interactions surrounding them is simplified, potentially less stable, and more vulnerable to the sudden local loss or addition of key species that affect trophic cascades (Holt & Loreau 2001; Lozan et al. 2008).

The impact of insect herbivores like the white butterfly and plant pathogens like *Albugo candida* on plant fitness and survival in Cook's scurvy grass is unknown to us. However, *Capsella bursa-pastoris* (shepherd's purse) plants infected by plant pathogens such as *Albugo candida* were shown to have lower survival and reproduction rates than uninfected plants (Alexander & Burdon 1984). It is not unreasonable to expect a similar effect on fitness and reproduction for Cook's scurvy grass plants infected by *Albugo candida*. Thus, infection by *Albugo candida* and the added herbivory pressure through white butterfly larvae may lay a heavy burden on fitness and reproduction of Cook's scurvy grass plants as well as on recruitment of new seedlings.

Conclusion

Our study demonstrates the existence of trophic interactions involving Cook's scurvy grass and the white butterfly, potentially modified by interactions with fungi and parasitoid wasps. However, further research is needed to investigate the implications of these interactions for conservation of Cook's scurvy grass. As with many threatened species our sample sizes are small, but comparisons between different populations of Cook's scurvy grass could help to further identify important patterns among the different trophic levels found in this study system. Since introduced insect herbivores and their natural enemies are not confined only to Cook's scurvy grass, investigations could be extended to gain a more complete picture of the effects that introduced insect herbivores and plant pathogens may have on native plant populations.

Acknowledgements

We are grateful to the New Zealand Department of Conservation for their kind support and for allowing us to use some of their monitoring data for this study. We also wish to thank Ngāti Maru for the opportunity to visit the island and to undertake this survey. Financial support for this study was given by the New Zealand Royal Society Marsden Fund (grant number VUW305).

References

- Akaike H 1974. A new look at the statistical model identification. IEEE Transactions on Automatic Control 19: 716–723.
- Alexander HM, Burdon JJ 1984. The effect of disease induced by *Albugo candida* (white rust) and *Peronospora parasitica* (downy mildew) on the survival and reproduction of *Capsella bursa-pastoris* (shepherd's purse). Oecologia 64: 314–318.
- Armstrong T 2007. Molecular detection and pathology of the oomycete *Albugo candida* (white rust) in threatened coastal cresses. DOC Research & Development Series 274. Wellington, Department of Conservation. 18 p.
- Bernays EA, Chapman RF 1994. Host-plant selection by phytophagous insects. New York, Chapman & Hall.
- Bukovinszky T, Potting RPJ, Clough Y, van Lenteren JC, Vet LEM 2005. The role of pre- and post-alighting detection mechanisms in the responses to patch size by specialist herbivores. Oikos 109: 435–446.
- Burnham KP, Anderson DR 2002. Model selection and multimodel inference: a practical information-theoretic approach. 2nd edn. New York, Springer. 488 p.
- Cáceres CE, Soluk DA 2002. Blowing in the wind: a field test of overland dispersal and colonization by aquatic invertebrates. Oecologia 131: 402–408.
- Cameron PJ, Walker GP 2002. Field evaluation of Cotesia

rubecula (Hymenoptera : Braconidae), an introduced parasitoid of *Pieris rapae* (Lepidoptera : Pieridae) in New Zealand. Environmental Entomology 31: 367–374.

- Chen Y-Z, Lin L, Wang C-W, Yeh C-C, Hwang S-Y 2004. Response of two *Pieris* (Lepidoptera : Pieridae) species to fertilization of a host plant. Zoological Studies 43: 778–786.
- Cooper RC, Cambie RC 1991. New Zealand's economic native plants. Auckland, Oxford University Press. 234 p.
- Cromartie Jr WJ 1975. The effect of stand size and vegetational background on the colonization of cruciferous plants by herbivorous insects. Journal of Applied Ecology 12: 517–533.
- Esler AE 1975. Vegetation of the sand country bordering the Waitakere Range, Auckland: Piha Beach. Proceedings of the New Zealand Ecological Society 22: 52–56.
- Feng H-Q, Zhang Y-H, Wu K-M, Cheng D-F, Guo Y-Y 2007. Nocturnal windborne migration of ground beetles, particularly *Pseudoophonus griseus* (Coleoptera : Carabidae), in China. Agricultural and Forest Entomology 9: 103–113.
- Finch S, Collier RH 2000. Host-plant selection by insects – a theory based on 'appropriate/inappropriate landings' by pest insects of cruciferous plants. Entomologia Experimentalis et Applicata 96: 91–102.
- Gilbert N 1984. Control of fecundity in *Pieris rapae*: III. Synthesis. Journal of Animal Ecology 53: 599–609.
- Harcourt DG 1961. Spatial pattern of the imported cabbageworm *Pieris rapae* (L.) (Lepidoptera: Pieridae) on cultivated cruciferae. Canadian Entomologist 93: 945–952.
- Hatcher PE 1995. Three-way interactions between plant pathogenic fungi, herbivorous insects and their host plants. Biological Reviews of the Cambridge Philosophical Society 70: 639–694.
- Hern A, Edwards-Jones G, McKinlay RG 1996. A review of the pre-oviposition behaviour of the small cabbage white butterfly, *Pieris rapae* (Lepidoptera: Pieridae). Annals of Applied Biology 128: 349–371.
- Hitchmough R, Bull L, Cromarty P comps 2007. New Zealand threat classification system lists—2005. Wellington, Department of Conservation.
- Holt RD, Loreau M 2001. Biodiversity and ecosystem functioning: the role of trophic interactions and the importance of system openness. In: KinzigAP, Pacala SW, Tilman D eds The functional consequences of biodiversity: empirical progress and theoretical extensions. Princeton, NJ, Princeton University Press. Pp. 246–262.
- Ihaka R, Gentleman R 1996. R: A language for data analysis and graphics. Journal of Computational and Graphical Statistics 5: 299–314.
- Ives PM 1978. How discriminating are cabbage butterflies? Australian Journal of Ecology 3: 261–276.
- Jones RE 1977a. Movement patterns and egg distribution in cabbage butterflies. Journal of Animal Ecology 46: 195–212.
- Jones RE 1977b. Search behaviour: a study of three caterpillar species. Behaviour 60: 237–259.
- Kruess A, Tscharntke T 2000. Species richness and parasitism in a fragmented landscape: experiments and field studies with insects on *Vicia sepium*. Oecologia 122: 129–137.
- Langan AM, Wheater CP, Dunleavy PJ 2001. Does the small white butterfly (*Pieris rapae* L.) aggregate eggs on plants

with greater gas exchange activity? Journal of Insect Behavior 14: 459–468.

- Lozan AI, Monaghan MT, Spitzer K, Jaroš J, Žurovcova M, Brož V 2008. DNA-based confirmation that the parasitic wasp *Cotesia glomerata* (Braconidae, Hymenoptera) is a new threat to endemic butterflies of the Canary Islands. Conservation Genetics 9: 1431–1437.
- Muggeridge J 1942. The white butterfly (*Pieris rapae* L.) I. Its establishment, spread, and control in New Zealand. New Zealand Journal of Science and Technology 24A: 107–129.
- Myers JH 1985. Effect of physiological condition of the host plant on the ovipositional choice of the cabbage white butterfly, *Pieris rapae*. Journal of Animal Ecology 54: 193–204.
- Norton DA, de Lange PJ, Garnock-Jones PJ, Given DR 1997. The role of seabirds and seals in the survival of coastal plants: Lessons from New Zealand *Lepidium* (Brassicaceae). Biodiversity and Conservation 6: 765–785.
- Price PW, Bouton CE, Gross P, McPheron BA, Thompson JN, Weis AE 1980. Interactions among three trophic levels: influence of plants on interactions between insect herbivores and natural enemies. Annual Review of Ecology and Systematics 11: 41–65.
- R Development Core Team 2009. R: A language and environment for statistical computing. Vienna, Austria, R Foundation for Statistical Computing. http://www.Rproject.org.
- Root RB 1973. Organization of a plant-arthropod association in simple and diverse habitats: The fauna of collards (*Brassica oleracea*). Ecological Monographs 43: 95–124.
- Root RB, Kareiva PM 1984. The search for resources by cabbage butterflies (*Pieris rapae*): Ecological consequences and adaptive significance of Markovian movements in a patchy environment. Ecology 65: 147–165.
- Root RB, Kareiva PM 1986. Is risk-spreading so unrealistic? Oikos 47: 114–116.
- Sato Y, Yano S, Takabayashi J, Ohsaki N 1999. *Pieris rapae* (Lepidoptera : Pieridae) females avoid oviposition on *Rorippa indica* plants infested by conspecific larvae. Applied Entomology and Zoology 34: 333–337.
- Srygley RB, Dudley R 2008. Optimal strategies for insects migrating in the flight boundary layer: mechanisms and consequences. Integrative and Comparative Biology 48: 119–133.
- Tahvanainen JO, Root RB 1972. The influence of vegetational diversity on population ecology of a specialized herbivore, *Phyllotreta cruciferae* (Coleoptera: Chrysomelidae). Oecologia 10: 321–346.
- Tang X, Rolfe SA, Scholes JD 1996. The effect of *Albugo candida* (white blister rust) on the photosynthetic and carbohydrate metabolism of leaves of *Arabidopsis thaliana*. Plant, Cell and Environment 19: 967–975.
- Traynier RMM 1979. Long-term changes in the oviposition behavior of the cabbage butterfly, *Pieris rapae*, induced by contact with plants. Physiological Entomology 4: 87–96.
- Van Driesche RG 2008. Biological control of *Pieris rapae* in New England: Host suppression and displacement of *Cotesia glomerata* by *Cotesia rubecula* (Hymenoptera: Braconidae). Florida Entomologist 91: 22–25.
- Yamamura K 1999. Relation between plant density and arthropod density in cabbage fields. Researches on Population Ecology 41: 177–182.

Editorial Board member: Kay Clapperton Received 10 September 2008; accepted 4 August 2010